

Volume 6, No.12, December 2019 Journal of Global Research in Mathematical Archives RESEARCH PAPER Available online at http://www.jgrma.info



CONSTRUCTING OF THE SUN CONCENTRATOR AND INVESTIGATING HEATING FEATURES

Fayziev Shakhobiddin*1 and Temirov Sohib2

 *¹Department of Physics, Bukhara State University, Bukhara, Uzbekistan fayziyev_83@mail.ru¹
²Department of Physics, Bukhara State University, Bukhara, Uzbekistan sohibamonovich@mail.ru²

Abstract: This article deals with the experienced results of a paraboloid-type concentrator designed as a solar kitchen for personal use.

Manufacturing industry around the world has evolved so much in the last decade that the demand for non-traditional sources of energy has grown tremendously. This is especially true in transport and agriculture. Traditional sources of energy are generated from natural sources of fuel such as coal, firewood, oil products and natural gas. This, in turn, leads to the depletion of natural resources. This is a very global environmental problem and the use of clean energy in the national economy is now the focus of world scientists. In many publications has written that the emergence and use of alternative energy sources such as solar, wind, geothermal energy, potential energy of rivers, and rising and flowing of ocean water energy would be the solution to the problems above [1].

The focus length is 0.9 m, the base plane equals to 0.635 m^2 . The surface is covered by a total of 256 small mirrors with 0.05×0.05 metre width. The sunlight that falls on these mirrors, returning from each mirror, accumulates in the light receiver, which is within the focus of the concentrator. In the light receivers the temperature is recorded to rise to 4000C. Schematic view of the device (Figure 1).

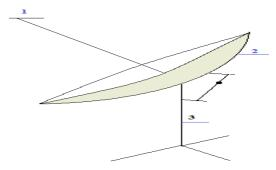


Figure 1. Schematic view of the device: 1-focus point (light receiver), 2-base of concentrator , 3-base of device .

The wheels were set under the base of the hinge to make it easier to glide the sky around the globe. Local, inexpensive and easy-to-find materials are used for this device. The concentrator tends to rotate every 30-60 minutes in the direction of the sun's movement so that the sun's rays reach the surface of the device. A special angle converter was installed to make it easier to move the paraboloid part of the device to the required angle than the horizon [2-10].

Analysis of the results: The time and temperature dynamics of the device's boiling 0.5 liters of water were analyzed for two cases. In the first case the mouth of the water tank was open. [Picture3]

Knowing the initial water temperature, we determine the useful energy by the following formula:

$$\boldsymbol{Q}_f = \boldsymbol{c}_p \boldsymbol{m} (\boldsymbol{T}_o - \boldsymbol{T}_b) \tag{1}$$

The total amount of available solar radiation is calculated as follows:

$$\boldsymbol{Q}_{\boldsymbol{u}\boldsymbol{m}} = \boldsymbol{A}_{\boldsymbol{y}} \cdot \boldsymbol{G}_{\boldsymbol{y}\boldsymbol{r}} \tag{2}$$

Gyr- summation radiation;

Ay- irradiation coefficient

Thermal efficiency is found by the equation:

© JGRMA 2019, All Rights Reserved

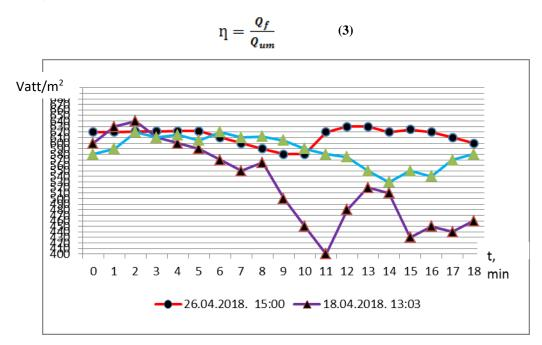


Figure 2: Solar radiation change according to the time dynamics.

Time, min	26.04.2018. 11:30		18.04.2018. 12:20		26.03.2018 , 14:55	
	Changes in temperature of 0.5 liters of water in focus	The amount of solar radiation	Changes in temperature of 0.5 liters of water in focus	The amount of solar radiation	Changes in temperature of 0.5 liters of water in focus	The amount of solar radiation
0	18	622	15	570	17	620
1	25	610	30	550	28	610
2	38	600	42	565	50	612
3	44	590	48	500	58	605
4	50	580	58	450	65	590
5	55	580	67	400	72	580
6	59	620	77	480	80	575
7	66	630	86	520	85	550
8	73	630	90	510	91	530
9	81	620	96	430	94	550
10	87	625	97	450	96	540
11	92	620	97	440	98	570
12	96	610	98	460	98	580

In the second case was analysed the dynamics of changes of water temperatures in a closed container with the same water amount. (Figure 3).

The results show that the water in the closed container is boils faster. Liquid gases are always present and they form small bubbles in the bottom and walls of the vessel and in the dust particles that are floating in the liquid. As the temperature rises, the saturated vapor in the bubbles and the pressure increases. The bubbles bounce upwards under the force of the pushing Archimedes force. If the temperature of the upper layers of the fluid is lower, the pressure in the rising bubbles will rapidly decrease and will not reach the top. The saturated vapor pressure in the bubbles equals the fluid pressure, the bubbles reach the top layer and the boiling process begins. In a closed container with high temperature the heat is absorbed and boiling process becomes faster.

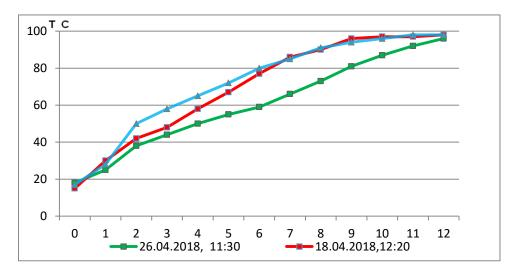


Figure 3. Dynamics of 0.5 liters of water temperature change in the device.

During the experiments on the provided device, thermal parameters of the device were analyzed. The dynamics of bonding time and temperature of 0.5 liters of water are presented in the graphs for two cases.

REFERENCES

1. I.I. Rakhmatov, Investigations into kinetics of sun drying of herb greens. Applied solar energy. T. 31. (1995) № 5. pp. 61-66 2. K. A. Samiev, Sh. M.Mirzaev, M.S.Mirzaev. Experimental Study of Distance between Evaporator and Condensate of Inclined Multistage Desalination Plan. Applied Solar Energy. January 2019, Volume 55, Issue 1, pp 36-40.

3. J.S. Akhatov, K.A. Samiev, M.S. Mirzaev, A.E. Ibraimov. Study of the Thermal Technical Characteristics of a Combined Solar Desalination and Drying Plant. Applied Solar Energy. January 2018, Volume 54, Issue 2, pp 119-125.

4. Boidedaev S. R., Dzhuraev D. R., Sokolov B. Yu., Faiziev Sh. Sh. Effect of the Transformation of the magnetic structure of a FeBO₃:Mg crystal on its magnetooptical anisotropy. Optics and Spectroscopy, 2009, Vol. 107 No. 4 -P. 651-654

5. D. R. Dzhuraev, B. Yu. Sokolov, and Sh. Sh. Faiziev. Photoinduced changes in the space-modulated magnetic order of a FeBO₃:Mg single crystal. Russian Physics Journal, 2011, Vol. 54, №3, -P 382-385.

6. Jobir Kodirov, Sabina Khakimova. Analytical Review of Characteristics of Parabolic and Parabolocylindrical Hubs, Comparative Data Analysis Obtained On them. International Journal of Advanced Research in Science, Engineering and Technology. Vol. 6, Issue 8, August 2019. pp 10535-10539

7. J.R Kodirov, S.Sh Khakimova, Sh M Mirzaev ANALYSIS OF CHARACTERISTICS OF PARABOLIC AND PARABOLOCYLINDRICAL HUBS, COMPARISON OF DATA OBTAINED ON THEM. Journal of TIRE N 2, 2019r. P. 193-197

8. Sh.Sh.Fayziev. Effect of light on the modulation of the magnetic order of the FeBO₃:Mg crystal. «Young Science». 2017, No.28, P.8-11

9. Sh.Fayziev. Investigation of the magnetic structure of FeBO₃:Mg. III international scientific conference of young researchers. 2019. No.1, P. 105-107

10. D.R. Dzhuraev, Sh. Fayziev, B.Yu. Sokolov. <u>'Magnetic ripple' in rhombohedral FeBO₃:Mg crystal</u>. Proceedings of fourth international conference dedicated to the eightieth anniversary of academician M.S. Saidov 'Fundamental and applied problems of physics'. 2010. -P. 342-344

SHORT BIODATA OF THE AUTHORS

Shakhobiddin Fayziev

Graduated from Bukhara State University. Scientific research interests are connected with magnetoptic analysis of crystals. Currently, Dr. Sh.Fayziev is a Head of Department of Physics, Bukhara State University.



Q

Sohib Temirov

Graduated from Bukhara State University. Hist scientific research interests are connected with magnetoptic analysis of crystals. S. Temirov is currently a Master Student of the Department of Physics at Bukhara State University.